

Owners Manual

Congratulations on purchasing your EDGE enclosure. Please read this manual in order to fully understand how to get the best results from this product and ensure that all advice on how to look after the product is followed.

Thank you for buying EDGE, we hope you enjoy listening to your product as much as we enjoyed creating it.

Caution

Do not expose this product to damp or moisture - doing so may result in damage to the product.

Before wiring disconnect the cable from the positive battery terminal - failure to do so may result in electric shock or injury.

Ensure good and correct connections - failure to make the correct connections may result in fire or damage to the product.

Do not use any functions of this equipment that may take your concentration away from driving your vehicle - do not set up your amplifier whilst driving, doing so may result in an accident.

For prolonged setting up, make sure that your vehicle is stationary and in a safe location

Keep the volume at a level so you can still hear outside noise - failure to do this may result in an accident.

EDGE equipment is capable of producing sound levels that can permanently damage your hearing.

EDGE recommends caution when listening at high volume. For safe and enjoyable listening the sound should be comfortable and clear without distortion

Limited Warranty

All EDGE products carry a full 12 month warranty, valid from the date of the original receipt and proof of purchase. The online warranty card should be completed within seven days of the original purchase date. The original receipt and packaging should be retained for this twelve month period. If the product develops a problem any stage during the warranty period, it should be returned to the point of purchase in it's original packaging, and complete with no items missing. If the store is unable to repair the product it may have to be returned to EDGE.

A full description of EDGE warranty information can be found on our website:

www.edgecaraudio.co.uk

What Is Not Covered

- Damage to product due to improper installation.
- Subsequent damage to other components.
- Damage caused by exposure to moisture, excessive heat, chemical cleaners and / or UV radiation.
- Damage through negligence, misuse, accident or abuse. Repeated returns for the same fault may be considered abuse.
- Any cost or expense related to the removal and / or re-installation of the product.
- Damage caused by amplifier clipping or distortion.
- Items repaired or modified by any unauthorised repair facility.
- Return shipping on non defective items.
- Products returned without a returns authorisation number.
- Damage to product due to use of sealant.

International Warranty

Contact your international EDGE dealer or distributor concerning specific procedure for your country's warranty policies. www.edgecaraudio.co.uk

Warning

EDGE equipment is capable of sound pressure levels that can cause permanent damage to your hearing and those around you. Please use common sense when listening to your audio system and practice safe sound.

Copyright

All content included in this manual such as text, graphics, logos, icons, images and data, are the property of Midbass Distribution Limited Va EDGE audio international copyright laws. All rights reserved. EDGE and all stylised representations of product names, or the abbreviations of product names, as logos are all trademarks of EDGE. Graphics and logos are trademarks or trade dress of EDGE audio in the abbreviations of product names, as logos are all trademarks and trade dress may not be used in connection with any product or service that is not EDGE's, in any manner that is likely to cause confusion among customers or in any manner that disparages or discredits EDGE. All other trademarks not owned by EDGE or its subsidiaries that appear in this manual are the property of their respective TO THE FULLEST EXTENT PERMITTED AT LAW, EDGE IS PROVIDING THIS MANUAL AND ITS CONTENT ON AN "AS "S "ASIS AND MAKES NO (AND EXPRESSLY DISCLAIMS ALL) REPRESENTATIONS OR WARRANTIES ON YR KIND, EXPRESS OR IMPLED, WITH RESPECT TO THIS MANUAL OR THE INFORMATION, CONTENT, MATERIALS OR PRODUCTS INCLUDED IN THIS MANUAL INCLUDING, WITHOUT LIMITATION, WARRANTIES OF MERCHANTABILITY AND FITNESS FOR A PARTICULAR PURPOSE. IN ADDITION, EDGE DOES NOT REPRESENT OR WARRANTIES OF MERCHANTABILITY AND FITNESS FOR A PARTICULAR PURPOSE. IN ADDITION, EDGE DOES NOT REPRESENT OR WARRANTIES OF MERCHANTABILITY AND FITNESS FOR A PARTICULAR PURPOSE. IN ADDITION, EDGE DOES NOT REPRESENT OR WARRANTIES OF MERCHANTABILITY AND FITNESS FOR A PARTICULAR PURPOSE. IN ADDITION, EDGE DOES NOT REPRESENT OR WARRANTIES OF MERCHANTABILITY AND FITNESS FOR A PARTICULAR FOR SOUND AND SOUND PRESSURE LEVELS.

THAT CAN PERMANENTLY DAMAGE HEARING OF YOU AND THAT OF OTHERS. FOR SAFE AND ENJOYABLE LISTENING, THE SOUND SHOULD BE CLEAR WITHOUT DISTORTION AT A COMPORTABLE VOLUME. BY USING ANY EDGE EQUIPMENT, EDGE EQUIPMENT EDGE EQUIPMENT TO WAISE OF PRODUCTION ADDITION AND FRESSURE LEVELS.

THAT CAN PERMANENTLY DA


representatives will be liable for damages arising out of or in connection with the use of this manual or the information, content, materials or products included.

This is a comprehensive limitation of liability that applies to all damages of any kind, including (without limitation) compensatory, direct, indirect or representatives

Mounting Guidelines

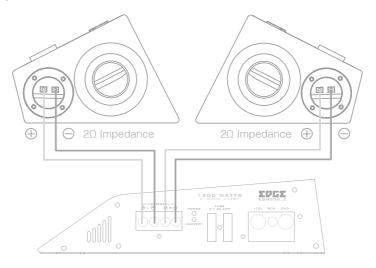
Your EDGE enclosure is designed with a swift installation routine in mind.

Please mount the enclosure in a dry location on a solid surface.



Wiring Connections

Please follow the wiring diagram below and ensure that correct polarity is observed as incorrect wiring may cause the subwoofer to be out of phase with the rest of the system and result in a loss of bass.



Run In Procedure

EDGE recommends that you follow the run in procedure for the speakers detailed below.

When your enclosure is used for the first time, like most brand new items it is naturally very stiff and rigid. It will take time for the moving parts of the speakers to loosen up before the speakers will be ready to deliver its full potential.

For the first thirty hours it is recommended that you play the speakers at low to medium volumes, gradually increasing the volume level as time progresses. As a guide, if you listen to your sspeakers for one hour every day it will take a month for the speakers to run in properly.

You will notice a big change in the sound of the speakers over this period. As the spider and surround begin to run in, the sound will get deeper and harder, also the output of the speakers will increase as the suspension loosens up.

Speakers are like your car's engine, they need a few thousand miles before you can drive it to its full potential.

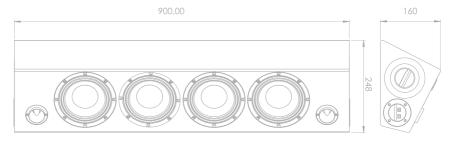
Driving it into the redline from the first day will mean engine damage is certain and will not be covered by warranty.

Failure to follow this simple procedure is the most common reason for speakers to fail after a very short period of time.

Specification

Model	EDBPROBOX-E9	EDBXPROBOX-E9	EDXPROBOX-E9
Tweeter	EDPRO36BT	EDPRO23ST	EDPRO22T
Midrange	EDBPRO6	EDBXPRO6	EDPRO6E
Midwoofer	N/A	N/A	EDPRO6BP
Height	6.3" (160mm)	6.3" (160mm)	6.3" (160mm)
Width	35.4" (900mm)	35.4" (900mm)	35.4" (900mm)
Depth	9.8" (248mm)	9.8" (248mm)	9.8" (248mm)
RMS Power	760 watts	800 watts	950 watts
Peak Power	1520 watts	1600 watts	1900 watts
Frequency Response	150Hz - 20kHz	150Hz - 20kHz	70Hz - 20kHz
Impedance	Dual 2Ω	Dual 2Ω	Dual 2Ω
Configuration	4th order bass reflex	4th order bass reflex	4th order bass reflex

Mounting Dimensions



UK Technical Enquiries

Call 09067031420

Calls cost 50p per minute. Call costs correct at date of publication (01/02/12)
Hours of business 9.00am - 5.30pm GMT Monday - Friday. All calls are recorded for training purposes.
MIDBASS Distribution
PO Box 11000
PT5 7



International Technical Enquiries

For international technical support please contact the distribution agent for your country.

Please visit www.edgecaraudio.com for more details.



